

## 7)(5 24" - 28" Serubbers



#### **SCRUBBERS**

OMCAT

**SWEEPERS** 

**BURNISHERS** 





CARPET CARE

IONCA





13120





# KEY FEATURES APPLICATIONS



**Machine Control Panel** uses off-the-shelf toggle and marine duty switches and features universal icons which simplifies training.



**Vacuum Muffler** allows machine to consistently achieve as low as 67 dB while thoroughly drying the floor.



**EDGE Orbital Scrubhead** delivers premier chemical-free floor stripping while reducing water consumption by up to 70%.



**Squeegee Adjustments made simple** with quick change squeegee latch allows toolless maintenance and 4-sided squeegee blade.

**Fill System** features a retractable hose for easy filling on standard sink-faucets and a stainless screen for bucket filling.



**Oversized Vacuum Screen Shut-Off** quickly arrests overfill issues to protect the Vacuum Motor.



**High Performance motors and down pressure** provides an unmatched standard of cleaning.



- School Systems
- Sports Arenas
- Retail
- Food & Beverage
- Healthcare
- Grocery Stores
- Automotive
- Airports





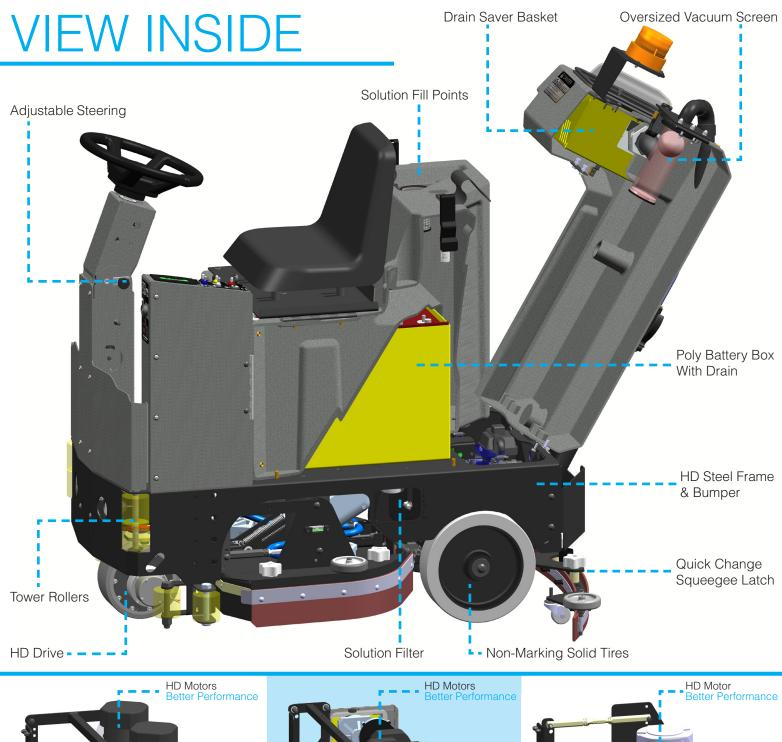
## TANK TIPS FOR ACCESS

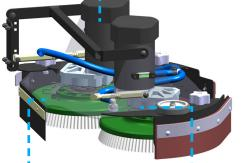
- 1 Vacuum Screen Cleaning
- 2 Service Batteries
- **3** Solution Fill Screen
- **4** Inspect Vacuum Motor
- **5** Inline Solution Filter

### 6 Drain Saver

Reduce costly repairs associated with clogged floor drains with our Drain Saver Basket.








#### Thick Steel Design 1/4" Thick for Durability

#### E-Coated Deck Design Corrosion Resistance

## **Disk Benefits**

- Brush / Pad Selection
- Lowest Maintenance Cost
- Gimballed Drivers Improves Cleaning On • Irregular Floors
- Brushes Individually Driven For Unmatched Performance



Oversized Brushes (6")

## Cylindrical Benefits

Thick Steel Design

- Eliminates Dust Mopping
- Scrub & Sweep Simultaneously
- Superior Tile & Grout Cleaning

Solid Aluminum Plate 1/4" Thick for Durability Oversized Isolators (5/16") Thick for Durability Long Life - 1,000 Hours

### **EDGE Benefits**

- Chemical Free Stripping
- Reduce Slip & Fall Potential
- Earn LEED Credits
- 70% Reduction In Water Usage •
- Consistent Results No Swirl Marks
- Wet Screens Wood Gym Floors

## CALL FOR A DEMONSTRATION



№ 800-450-9824
⊕ (+001)-262-681-6470
⊕ www.tomcatequip.com

Since 1986, our family owned company has been designing, building and supporting the best in floor maintenance equipment. Our **Tomcat** brand services the world with unsurpassed commercial cleaning equipment, continually exceeding expectations and setting the industry bar that much higher.

We've built our reputation by providing the highest value machines and providing local support via 425 distributors in over 42 different countries.

### **AUTHORIZED DISTRIBUTOR**

B	ODY CONSTRUCTION / DIMENSIONS	
Та	Ink Material:	Poly 3/8" (9.5 mm)
Cł	nassis Construction:	1/8" Steel (3.2 mm) Powder Coated Steel
Fre	ont Wheel (Diameter × Width):	8" × 3" (20.3 × 7.6 cm) - Non-Marking Solid Grey
Re	ear Wheels (Diameter × Width):	(2x) 12" x 3" ([2x] 30.5 x 7.6 cm) - Non-Marking Solid Grey
Si	$ze (L \times W \times H):$	48" × 24" × 55" (121.9 × 60.9 × 139.7 cm)
	eight (w/o Batteries):	525 - 575 lbs (238 - 261 kg)
	eight (w/ 175 ah Batteries):	825 - 875 lbs (374 - 397 kg)
BRUSH / PAD SYSTEM		
Di	sk Dimensions:	26" - (2x) 13" Diameter (66 - [2x] 33 cm)
		28" - (2×) 14" Diameter (71.1 - [2×] 35.6 cm)
Di	sk Motor:	(2x) 0.75 hp ([2x] 559 watts)
Di	sk Brush Speed:	300 rpm
	/lindrical Dimensions:	25" - (2×) 6" × 23" (63.5 - [2×] 15.2 × 58.4 cm)
Су	/lindrical Motor:	(2x) 0.75 hp / 350 rpm ([2x] 559 watts)
Cy	/lindrical Brush Speed:	750 rpm
EĽ	DGE Dimensions:	24" × 14" (60.9 × 35.6 cm) 28" × 14" (71.1 × 35.6 cm)
		28" × 14" (71.1 × 35.6 cm)
E	DGE Motor:	1.2 hp / 2700 rpm (894 watts)
Br	ush Pressure Settings:	(5) with Auto Adjust
Br	ush Down Pressure:	Up to 150 lbs (68 kg) / 500 lbs (227 kg) Actuator Rating
PC	OWER SYSTEM	
Sy	/stem Voltage:	36 VDC
St	andard Battery:	175 ah WET
Op	otional Battery:	225 ah WET / 215 ah AGM
Ri	un Time: un times are based on continuous scrubbing run times.	Up to 4.0 Hours**
	narger:	120VAC / 60 Hz Input - 36VDC / 25 amp Output
	RIVE SYSTEM:	
Po	ower:	0.75hp - All Gear / Sealed (559 watts)
Fo	orward Speed:	0 - 290 ft/min / 0 - 3.3 mph (0 - 88 m/min / 0 - 5 km/h)
	crubbing Speed:	0 - 229 ft/min / 0 - 2.6 mph (0 - 70 m/min / 0 - 4 km/h)
	everse Speed:	0 - 202 ft/min / 0 - 2.3 mph (0 - 62 m/min / 0 - 4 km/h)
	OLUTION / RECOVERY SYSTEMS	
	olution Tank Capacity:	22 Gallons (83.3 liters) - w/ Graduated Site Tube
	blution Flow / Filter:	0 - 0.7 GPM / Stainless Inline (0 - 2.6 LPM)
	ecovery Tank Capacity:	23 Gallons (87.1 liters) - 2" (5.08 cm) diameter Drain Hose
	emisting Chamber:	1.25 Gallons (4.7 liters)
	ain Saver:	30 cubic inches (492 cubic cm)
	acuum Power:	1.0 hp / 2 Stage (740 watts)
	acuum Specs (Water Lift / Airflow):	68" / 72 cfm (172.7 cm / 2 cm/m)
	queeqee:	Curved w/ 4-sided Rear Blade & Quick Change Latch
00	1000900.	26D, 25C, 24E - 36" (91.4 cm) 28D, 28E - 39" (99.1 cm)
GENERAL		
CI	eaning Width:	26" & 28" - Disk (66 & 71.1 cm)
•		25" - Cylindrical (63.5 cm)
		24" & 28" - EDGE (60.9 & 71.1 cm)
De	ecibels:	67 dB
	oductivity - Theoretical:	Up to 40,000 sqft ( <i>3,716 sqm</i> )***
	Productivity is based off of ISSA 2010 Cleaning Times	Up to 18,519 sqft (1,721 sqm)***
	Oductivity - Practical: Productivity is based off of ISSA 2010 Cleaning Times	op to 10,519 Sqlt (1,721 sqm)
	,	



Manufactured By

R.P.S. Corporation 1711 South Street Racine, Wisconsin 53404 (USA) Phone: (800) 450-9824 International: (+001) 262-681-6470 www.tomcatequip.com Copyright R.P.S. Corporation 2017. All rights reserved. All specifications are subject to change without notice. TC-PRO-BROCHURE (01/17)